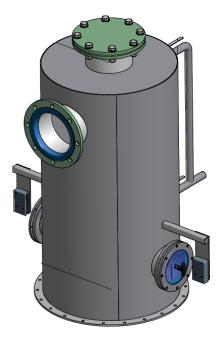


SEPARADOR DE ESPUMAS



- Detection and suppression of foam formation inside the gas take-off dome
- Prevents foam ingress into the gas system
- Foam return to the reactor chamber
- Integrated cleaning nozzles
- Optional fully automated equipment
- ATEX-compliant sensors
- Entirely made from 1.4571 stainless steel
- Connection option for positive/negative pressure

FOAM TRAP FOR GAS TAKE-OFF DOME

During the operation of fermentation vessels it is possible for foam to form (e.g. during mixing processes inside the reactor, charging of pressurised gas, disadvantageous composition of the sewage slurry, temperature effects, etc.). The modern foam trap facilitates the timely detection of the build-up of foam and the effective prevention of this foam entering the gas take-off system.

The interior of the foam trap is continually monitored by a photo-optical system. When the foam formed inside the gas chamber rises to the monitored section, this is immediately detected and the cleaning nozzles are

automatically activated. The foam in the foam trap is kept down by a spray veil preventing it from entering into the gas pipeline system. The suppressed foam falls directly back into the reactor chamber.

The foam trap is available in different specifications (basic specification, semi and fully automatic as well as incl. signal output to a control system).

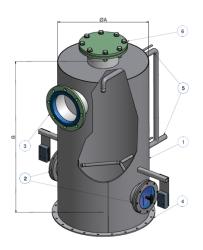
The foam traps are entirely made from 1.4571 stainless steel and fitted with high-quality components/fittings.

AQUALIMPIA ENGINEERING E.K. Niendorfer Str. 53 b 29525 Uelzen Germany www.aqualimpia.de aqua@aqualimpia.de



APPLICATIONS AND SPECIFICATIONS

- Gas purification by removal of solid particles and condensate vapours
- Filtration rating: ≥8 µm
- Optionally available with differential pressure gauging, water level indication and condensate drainage

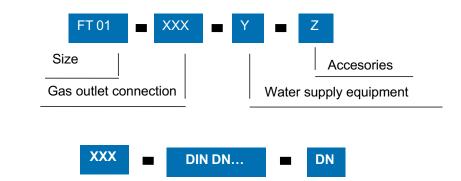


- 1. Foam trap body
- 2. Sight glasses with light barrier sensors
- 3. Gas outlet pipeline
- 4. Connection to gas take-off dome
- 5. Free flange connection

| Model size | Diameter | Height | Flow rate | Gas connection |
|------------|----------|---------|-----------|----------------|
| | A in mm | B in mm | Nm³/h | DN |
| AQL 01 | 306 | 800 | < 200 | 80 |
| AQL 02 | 506 | 1000 | 200-400 | 125 |
| AQL 03 | 606 | 1200 | 400-750 | 200 |
| AQL 04 | 955 | 1400 | 750-1200 | 250 |



TYPE SPECIFICATION



- Y Basic)_basic specification water connections and ball valve
 mv)___incl.magnetic valve for automatic water supply supply auto)__incl. magnetic valve and controller
- Z 0_blank lid
 1_mechanical pressure relief valve
 2_mechanical pressure and vacum relief
 valve